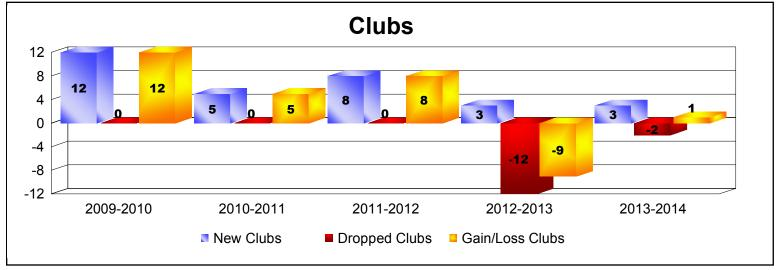
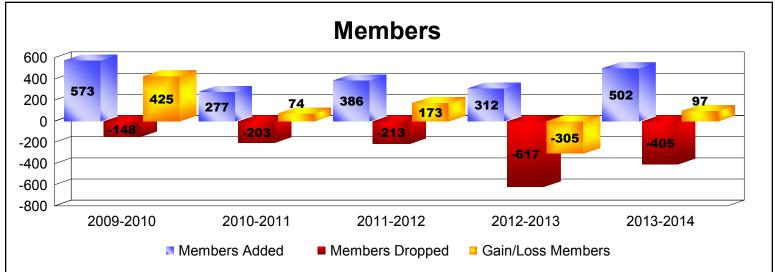
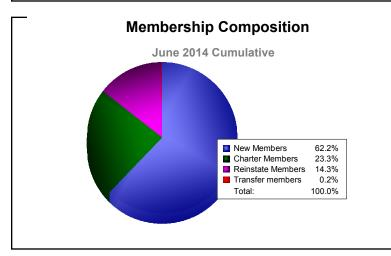
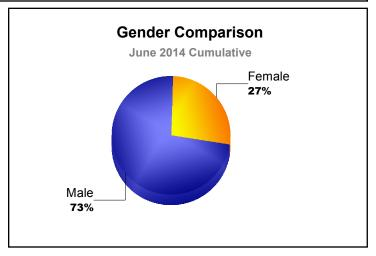
District 325A1 As of June 2014 Cumulative

Year	New Clubs	Dropped Clubs	Gain/ Loss Clubs	New Members	Charter Members	Reinstate Members	Transfer Members	Total Member Added	Total Members Dropped	Gain/ Loss Members
2009-2010	12	0	12	268	300	4	1	573	-148	425
2010-2011	5	0	5	129	133	13	2	277	-203	74
2011-2012	8	0	8	183	183	15	5	386	-213	173
2012-2013	3	-12	-9	239	62	7	4	312	-617	-305
2013-2014	3	-2	1	312	117	72	1	502	-405	97
Average	6	-3	3	226	159	22	3	410	-317	93









MBR0065 Page 1 of 1 9/2/2014 12:31:35PM